

*Note: For use with RLT600 Crossbar Kits. Please refer to 'Fit My Car' on the Rhino-Rack web site for comprehensive instructions on fitting racks to your vehicle.

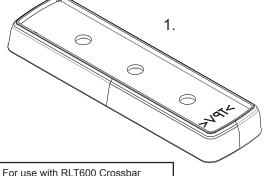
Item	Component Name	Qty	Part No.
1	RLT600 Skirt High	2	M829
2	Instructions	1	R1164

Issue: 01

Document No: R1164

Prepared by: Kayle Everett

RHINO-RACK QMFK17



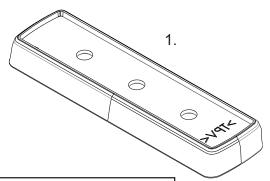
*Note: For use with RLT600 Crossbar Kits. Please refer to 'Fit My Car' on the Rhino-Rack web site for comprehensive instructions on fitting racks to your vehicle.

Item	Component Name	Qty	Part No.
1	RLT600 Skirt High	2	M829
2	Instructions	1	R1164

Issue: 01 Document No: R1164

Prepared by: Kayle Everett





*Note: For use with RLT600 Crossbar Kits. Please refer to 'Fit My Car' on the Rhino-Rack web site for comprehensive instructions on fitting racks to your vehicle.

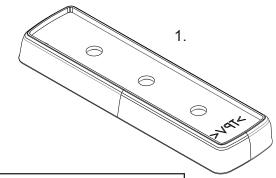
Item	Component Name	Qty	Part No.
1	RLT600 Skirt High	2	M829
2	Instructions	1	R1164

Issue: 01

Document No: R1164

Prepared by: Kayle Everett

RHINO-RACK QMFK17



*Note: For use with RLT600 Crossbar Kits. Please refer to 'Fit My Car' on the Rhino-Rack web site for comprehensive instructions on fitting racks to your vehicle.

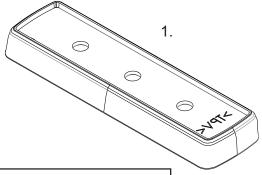
ı	Item	Component Name	Qty	Part No.
	1	RLT600 Skirt High	2	M829
	2	Instructions	1	R1164

Issue: 01

Document No: R1164

Prepared by: Kayle Everett

RHINO-RACK QMFK17



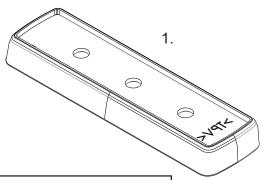
*Note: For use with RLT600 Crossbar Kits. Please refer to 'Fit My Car' on the Rhino-Rack web site for comprehensive instructions on fitting racks to your vehicle.

Item	Component Name	Qty	Part No.
1	RLT600 Skirt High	2	M829
2	Instructions	1	R1164

Issue: 01 Document No: R1164

Prepared by: Kayle Everett

RHINO-RACK QMFK17



*Note: For use with RLT600 Crossbar Kits. Please refer to 'Fit My Car' on the Rhino-Rack web site for comprehensive instructions on fitting racks to your vehicle.

	Item	Component Name	Qty	Part No.
١	1	RLT600 Skirt High	2	M829
	2	Instructions	1	R1164

Issue: 01 Document No: R1164 Prepared by: Kayle Everett